## SIEMENS

## Data sheet

## 3UG4582-1AW31



insulation monitoring relay for ungrounded (IT) networks up to 250 V AC, 15-400 Hz and up to 300 V DC measuring range 1-100 kohm supply voltage 24-240 V AC/DC 22.5 mm, 1 changeover contact screw terminal

product brand name	SIRIUS
product designation	Insulation monitoring relay with analog setting
product type designation	3UG4
General technical data	
product function	Insulation monitor
type of voltage	
for monitoring	AC/DC
<ul> <li>of the operating voltage for actuation</li> </ul>	AC/DC
<ul> <li>of the control supply voltage</li> </ul>	AC/DC
surge voltage resistance rated value	6 000 V
protection class IP	IP20
thermal current of the switching element with contacts maximum	4 A
reference code according to IEC 81346-2	К
Substance Prohibitance (Date)	05/01/2012
Product Function	
product function	
error memory	Yes
<ul> <li>adjustable open/closed-circuit current principle</li> </ul>	No
manual RESET	Yes
Control circuit/ Control	
control supply voltage at AC	
• at 50 Hz rated value	24 240 V
• at 60 Hz rated value	24 240 V
control supply voltage at DC rated value	24 240 V
operating range factor control supply voltage rated value at DC	
<ul> <li>initial value</li> </ul>	0.85
• full-scale value	1.1
operating range factor control supply voltage rated value at AC at 50 Hz	
initial value	0.85
• full-scale value	1.1
operating range factor control supply voltage rated value at AC at 60 Hz	
• initial value	0.85
• full-scale value	1.1
Measuring circuit	
measurable line frequency	15 400 Hz
	0250 V
measurable voltage at AC	0200 V

number of NC contacts for auxiliary contacts	0
number of NC contacts delayed switching	0
number of NO contacts for auxiliary contacts	0
number of NO contacts delayed switching	0
number of CO contacts	
<ul> <li>delayed switching</li> </ul>	1
lain circuit	
operating frequency rated value	15 400 Hz
Connections/ Terminals	
product component removable terminal for auxiliary and control circuit	No
type of electrical connection	screw terminal
type of connectable conductor cross-sections	
• solid	1x (0.5 4.0 mm²), 2x (0.5 2.5 mm²)
<ul> <li>finely stranded with core end processing</li> </ul>	1x (0.5 2.5 mm²), 2x (0.5 1.5 mm²)
<ul> <li>finely stranded without core end processing</li> </ul>	1x (0.5 2.5 mm²), 2x (0.5 1.5 mm²)
<ul> <li>for AWG cables solid</li> </ul>	1x (20 12), 2x (20 14)
<ul> <li>for AWG cables stranded</li> </ul>	1x (18 14), 2x (18 16)
connectable conductor cross-section	
• solid	0.5 4 mm²
<ul> <li>finely stranded with core end processing</li> </ul>	0.5 2.5 mm <sup>2</sup>
<ul> <li>finely stranded without core end processing</li> </ul>	0.5 2.5 mm <sup>2</sup>
AWG number as coded connectable conductor cross section	
• solid	20 12
stranded	18 14
tightening torque with screw-type terminals	0.6 0.8 N·m
nstallation/ mounting/ dimensions	
mounting position	any
fastening method	snap-on fastening on 35 mm DIN rail
height	78 mm
width	22.5 mm
depth	100 mm
required spacing	
<ul> <li>with side-by-side mounting</li> </ul>	
— forwards	0 mm
— backwards	0 mm
— upwards	0 mm
— downwards	0 mm
— at the side	0 mm
<ul> <li>for grounded parts</li> </ul>	
— forwards	0 mm
— backwards	0 mm
— upwards	0 mm
— at the side	0 mm
— downwards	0 mm
• for live parts	
— forwards	0 mm
— backwards	0 mm
— upwards	0 mm
— downwards	0 mm
— at the side	0 mm
Ambient conditions	
ambient temperature during operation	-25 +60 °C
Approvals Certificates	
General Product Approval	
	<u>Confirmation</u>
(f UK @	) (Կլ) ԼԱՐ
EG-Konf. CA CCC	

Subject to change without notice © Copyright Siemens

EMV		Marine / Shipping	other	Environment
	<u>KC</u>		<u>Confirmation</u>	Environmental Con- firmations

## Further information

Information on the packaging

https://support.industry.siemens.com/cs/ww/en/view/109813875

Information- and Downloadcenter (Catalogs, Brochures,...)

https://www.siemens.com/ic10

Industry Mall (Online ordering system) https://mall.industry.siemens.com/mall/en/en/Catalog/product?mlfb=3UG4582-1AW31

Cax online generator

http://support.automation.siemens.com/WW/CAXorder/default.aspx?lang=en&mlfb=3UG4582-1AW31

Service&Support (Manuals, Certificates, Characteristics, FAQs,...)

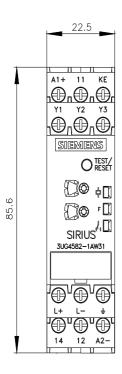
https://support.industry.siemens.com/cs/ww/en/ps/3UG4582-1AW31

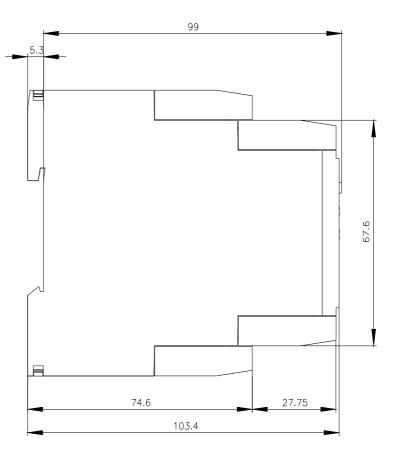
Image database (product images, 2D dimension drawings, 3D models, device circuit diagrams, EPLAN macros, ...)

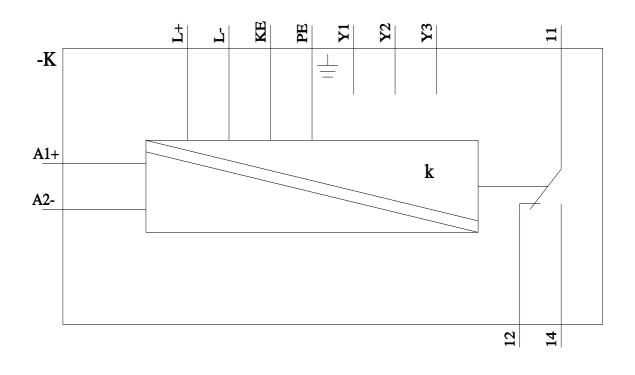
http://www.automation.siemens.com/bilddb/cax\_de.aspx?mlfb=3UG4582-1AW31&lang=en

Characteristic: Derating

https://support.industry.siemens.com/cs/ww/en/ps/3UG4582-1AW31/manual







last modified:

4/8/2024 🖸