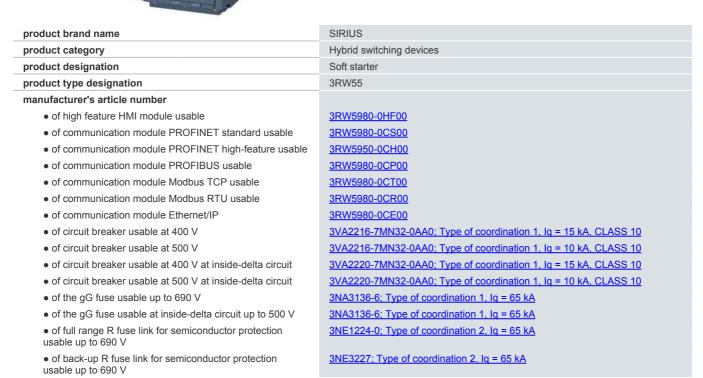
SIEMENS

Data sheet 3RW5527-3HA14



SIRIUS soft starter 200-480 V 93 A, 110-250 V AC spring-type terminals





General technical data	
starting voltage [%]	20 100 %
stopping voltage [%]	50 %; non-adjustable
start-up ramp time of soft starter	0 360 s
ramp-down time of soft starter	0 360 s
start torque [%]	10 100 %
stopping torque [%]	10 100 %
torque limitation [%]	20 200 %
current limiting value [%] adjustable	125 800 %
breakaway voltage [%] adjustable	40 100 %
breakaway time adjustable	0 2 s
number of parameter sets	3
accuracy class	5 (based on IEC 61557-12)
certificate of suitability	
CE marking	Yes
UL approval	Yes

	V.
CSA approval	Yes
product component	V.
HMI-High Feature	Yes
is supported HMI-High Feature	Yes
product feature integrated bypass contact system	Yes
number of controlled phases	3
current unbalance limiting value [%]	10 60 %
ground-fault monitoring limiting value [%]	10 95 %
buffering time in the event of power failure	
for main current circuit	100 ms
for control circuit	100 ms
idle time adjustable	0 255 s
insulation voltage rated value	480 V
degree of pollution	3, acc. to IEC 60947-4-2
impulse voltage rated value	6 kV
blocking voltage of the thyristor maximum	1 400 V
service factor	1.15
surge voltage resistance rated value	6 kV
maximum permissible voltage for protective separation	
between main and auxiliary circuit	480 V; does not apply for thermistor connection
shock resistance	15 g / 11 ms, from 6 g / 11 ms with potential contact lifting
recovery time after overload trip adjustable	60 1 800 s
utilization category according to IEC 60947-4-2	AC 53a
reference code according to IEC 81346-2	Q
Substance Prohibitance (Date)	02/15/2018
SVHC substance name	Lead - 7439-92-1 Lead monoxide (lead oxide) - 1317-36-8 2-methyl-1-(4-methylthiophenyl)-2-morpholinopropan-1-one - 71868-10-5 Dibutylbis(pentane-2,4-dionato-O,O')tin - 22673-19-4 Dicyclohexyl phthalate (DCHP) - 84-61-7 Dodecamethylcyclohexasiloxane (D6) - 540-97-6 Lead titanium trioxide - 12060-00-3
product function	
ramp-up (soft starting)	Yes
ramp-down (soft stop)	Yes
 breakaway pulse 	Yes
 adjustable current limitation 	Yes
 creep speed in both directions of rotation 	Yes
pump ramp down	Yes
DC braking	Yes
motor heating	Yes
 slave pointer function 	Yes
• trace function	Yes
 intrinsic device protection 	Yes
motor overload protection	Yes; Full motor protection (thermistor motor protection and electronic motor overload protection) / When using the motor overload protection according to ATEX, an upstream contactor is required in inside-delta circuit.
 evaluation of thermistor motor protection 	Yes; Type A PTC or Klixon / Thermoclick
• inside-delta circuit	Yes
• auto-RESET	Yes
• manual RESET	Yes
• remote reset	Yes
 communication function 	Yes
 operating measured value display 	Yes
• event list	Yes
• error logbook	Yes
via software parameterizable	Yes
via software configurable	Yes
screw terminal	No
spring-loaded terminal	Yes
PROFlenergy	Yes; in connection with the PROFINET Standard and PROFINET High-Feature communication modules
• firmware update	Yes

 removable terminal for control circuit 	Yes
voltage ramp	Yes
• torque control	Yes
combined braking	Yes
analog output	Yes; 4 20 mA (default) / 0 10 V
 programmable control inputs/outputs 	Yes
 condition monitoring 	Yes
automatic parameterisation	Yes
application wizards	Yes
 alternative run-down 	Yes
 emergency operation mode 	Yes
reversing operation	Yes
soft starting at heavy starting conditions	Yes
Power Electronics	
operational current	
 at 40 °C rated value 	93 A
 at 40 °C rated value minimum 	19 A
• at 50 °C rated value	82.5 A
at 60 °C rated value	75.5 A
operational current at inside-delta circuit	
• at 40 °C rated value	161 A
• at 50 °C rated value	143 A
at 60 °C rated value	131 A
operating voltage	
• rated value	200 480 V
at inside-delta circuit rated value	200 480 V
relative negative tolerance of the operating voltage	-15 %
relative positive tolerance of the operating voltage	10 %
relative negative tolerance of the operating voltage at inside-delta circuit	-15 %
relative positive tolerance of the operating voltage at inside-delta circuit	10 %
operating power for 3-phase motors	
at 230 V at 40 °C rated value	22 kW
• at 230 V at inside-delta circuit at 40 °C rated value	45 kW
at 400 V at 40 °C rated value	45 kW
• at 400 V at inside-delta circuit at 40 °C rated value	90 kW
Operating frequency 1 rated value	50 Hz
Operating frequency 2 rated value	60 Hz
relative negative tolerance of the operating frequency	-10 %
relative positive tolerance of the operating frequency	10 %
minimum load [%]	10 %; Relative to set le
power loss [W] for rated value of the current at AC	
• at 40 °C after startup	28 W
• at 50 °C after startup	25 W
• at 60 °C after startup	23 W
power loss [W] at AC at current limitation 350 $\%$	
 at 40 °C during startup 	1 258 W
 at 50 °C during startup 	1 065 W
at 60 °C during startup	948 W
type of the motor protection	Electronic, tripping in the event of thermal overload of the motor
Control circuit/ Control	**
type of voltage of the control supply voltage	AC
control supply voltage at AC	110 250 //
● at 50 Hz	110 250 V
a at 60 Hz	110 250 V
• at 60 Hz	15.0/
relative negative tolerance of the control supply voltage at AC at 50 Hz	-15 %
relative negative tolerance of the control supply voltage at	-15 % 10 %

relative positive tolerance of the control supply voltage at AC at 60 Hz	10 %
control supply voltage frequency	50 60 Hz
relative negative tolerance of the control supply voltage frequency	-10 %
relative positive tolerance of the control supply voltage frequency	10 %
control supply current in standby mode rated value	100 mA
holding current in bypass operation rated value	180 mA
inrush current by closing the bypass contacts maximum	0.8 A
inrush current peak at application of control supply voltage maximum	43 A
duration of inrush current peak at application of control supply voltage	1.6 ms
design of the overvoltage protection	Varistor
design of short-circuit protection for control circuit	4 A gG fuse (Icu=1 kA), 6 A quick-acting fuse (Icu=1 kA), C1 miniature circuit breaker (Icu= 600 A), C6 miniature circuit breaker (Icu= 300 A); Is not part of scope of supply
Inputs/ Outputs	
number of digital inputs	4
parameterizable	4
 number of digital outputs 	4
 number of digital outputs parameterizable 	3
 number of digital outputs not parameterizable 	1
digital output version	3 normally-open contacts (NO) / 1 changeover contact (CO)
number of analog outputs	1
switching capacity current of the relay outputs	
• at AC-15 at 250 V rated value	3 A
• at DC-13 at 24 V rated value	1 A
Installation/ mounting/ dimensions	
mounting position	Vertical (can be rotated +/- 90° and tilted forward or backward +/- 22.5°)
fastening method	screw fixing
height	306 mm
width	185 mm
depth	203 mm
required spacing with side-by-side mounting	
• forwards	10 mm
• backwards	0 mm
• upwards	100 mm
downwards	75 mm
• at the side	5 mm
weight without packaging	7.15 kg
Connections/ Terminals	
type of electrical connection	
for main current circuit	box terminal
• for control circuit	spring-loaded terminals
width of connection bar maximum	25 mm
wire length for thermistor connection	
with conductor cross-section = 0.5 mm² maximum	50 m
with conductor cross-section = 1.5 mm² maximum	150 m
with conductor cross-section = 2.5 mm² maximum	250 m
type of connectable conductor cross-sections for main	
contacts for box terminal	
 using the front clamping point solid 	1x (2.5 16 mm²)
 using the front clamping point finely stranded with core end processing 	1x (2.5 50 mm²)
a uning the front elemning point etranded	1x (10 70 mm²)
 using the front clamping point stranded 	
using the back clamping point stranded using the back clamping point solid	1x (2.5 16 mm²)
	1x (2.5 16 mm²) 1x (10 2/0)
using the back clamping point solid	
using the back clamping point solidr box terminal using the back clamping point	1x (10 2/0)

using the back clamping point finely stranded with core	1x (2.5 50 mm²)
end processing • using the back clamping point stranded	1x (10 70 mm²)
type of connectable conductor cross-sections	(\cdot\cdot\cdot\cdot\cdot\cdot\cdot\cdot
for control circuit solid	2x (0.25 1.5 mm²)
for control circuit finely stranded with core end processing	2x (0.25 1.5 mm²)
for AWG cables for control circuit solid	2x (24 16)
	2x (24 16)
 for AWG cables for control circuit finely stranded with core end processing 	ZX (24 10)
wire length	
 between soft starter and motor maximum 	800 m
at the digital inputs at DC maximum	1 000 m
tightening torque	
 for main contacts with screw-type terminals 	4.5 6 N·m
 for auxiliary and control contacts with screw-type terminals 	0.8 1.2 N·m
tightening torque [lbf·in]	
 for main contacts with screw-type terminals 	40 53 lbf-in
 for auxiliary and control contacts with screw-type terminals 	7 10.3 lbf·in
Ambient conditions	
installation altitude at height above sea level maximum	5 000 m; Derating as of 1000 m, see catalog
ambient temperature	, , , , , , , , , , , , , , , , , , , ,
during operation	-25 +60 °C; Please observe derating at temperatures of 40 °C or above
during operation during storage and transport	-40 +80 °C
environmental category	
during operation according to IEC 60721	3K6 (no ice formation, only occasional condensation), 3C3 (no salt mist), 3S2 (sand must not get into the devices), 3M6
 during storage according to IEC 60721 	1K6 (only occasional condensation), 1C2 (no salt mist), 1S2 (sand must not get inside the devices), 1M4
 during transport according to IEC 60721 	2K2, 2C1, 2S1, 2M2 (max. fall height 0.3 m)
Environmental footprint	
Siemens Eco Profile (SEP)	Siemens EcoTech
Siemens Eco Profile (SEP) EMC emitted interference	Siemens EcoTech acc. to IEC 60947-4-2: Class A, Class B on request
EMC emitted interference	
EMC emitted interference Communication/ Protocol	
EMC emitted interference Communication/ Protocol communication module is supported • PROFINET standard	acc. to IEC 60947-4-2: Class A, Class B on request Yes
EMC emitted interference Communication/ Protocol communication module is supported	acc. to IEC 60947-4-2: Class A, Class B on request
EMC emitted interference Communication/ Protocol communication module is supported • PROFINET standard • PROFINET high-feature	acc. to IEC 60947-4-2: Class A, Class B on request Yes Yes
EMC emitted interference Communication/ Protocol communication module is supported • PROFINET standard • PROFINET high-feature • EtherNet/IP • Modbus RTU	yes Yes Yes Yes Yes
EMC emitted interference Communication/ Protocol communication module is supported • PROFINET standard • PROFINET high-feature • EtherNet/IP • Modbus RTU • Modbus TCP	Yes Yes Yes Yes Yes Yes
EMC emitted interference Communication/ Protocol communication module is supported • PROFINET standard • PROFINET high-feature • EtherNet/IP • Modbus RTU • Modbus TCP • PROFIBUS	yes Yes Yes Yes Yes
EMC emitted interference Communication/ Protocol communication module is supported • PROFINET standard • PROFINET high-feature • EtherNet/IP • Modbus RTU • Modbus TCP • PROFIBUS UL/CSA ratings	Yes Yes Yes Yes Yes Yes
EMC emitted interference Communication/ Protocol communication module is supported • PROFINET standard • PROFINET high-feature • EtherNet/IP • Modbus RTU • Modbus TCP • PROFIBUS UL/CSA ratings manufacturer's article number	Yes Yes Yes Yes Yes Yes
EMC emitted interference Communication/ Protocol communication module is supported • PROFINET standard • PROFINET high-feature • EtherNet/IP • Modbus RTU • Modbus TCP • PROFIBUS UL/CSA ratings manufacturer's article number • of circuit breaker usable for Standard Faults	Yes
EMC emitted interference Communication/ Protocol communication module is supported • PROFINET standard • PROFINET high-feature • EtherNet/IP • Modbus RTU • Modbus TCP • PROFIBUS UL/CSA ratings manufacturer's article number • of circuit breaker usable for Standard Faults — at 460/480 V according to UL	Yes
EMC emitted interference Communication/ Protocol communication module is supported • PROFINET standard • PROFINET high-feature • EtherNet/IP • Modbus RTU • Modbus TCP • PROFIBUS UL/CSA ratings manufacturer's article number • of circuit breaker usable for Standard Faults — at 460/480 V according to UL — 60/480 V according to UL	Yes
EMC emitted interference Communication/ Protocol communication module is supported • PROFINET standard • PROFINET high-feature • EtherNet/IP • Modbus RTU • Modbus TCP • PROFIBUS UL/CSA ratings manufacturer's article number • of circuit breaker usable for Standard Faults — at 460/480 V according to UL — 60/480 V at inside-delta circuit according to UL	Yes
EMC emitted interference Communication/ Protocol communication module is supported • PROFINET standard • PROFINET high-feature • EtherNet/IP • Modbus RTU • Modbus TCP • PROFIBUS UL/CSA ratings manufacturer's article number • of circuit breaker usable for Standard Faults — at 460/480 V according to UL — 60/480 V at inside-delta circuit according to UL — 60/480 V at inside-delta circuit according to UL	Yes
EMC emitted interference Communication/ Protocol communication module is supported PROFINET standard PROFINET high-feature EtherNet/IP Modbus RTU Modbus RTU PROFIBUS UL/CSA ratings manufacturer's article number of circuit breaker usable for Standard Faults — at 460/480 V according to UL — 60/480 V at inside-delta circuit according to UL — 60/480 V at inside-delta circuit according to UL — at 575/600 V according to UL	Yes
EMC emitted interference Communication/ Protocol communication module is supported PROFINET standard PROFINET high-feature EtherNet/IP Modbus RTU Modbus RTU PROFIBUS UL/CSA ratings manufacturer's article number of circuit breaker usable for Standard Faults — at 460/480 V according to UL — 60/480 V according to UL — at 460/480 V at inside-delta circuit according to UL — at 575/600 V according to UL — 75/600 V at inside-delta circuit according to UL	Yes
EMC emitted interference Communication/ Protocol communication module is supported • PROFINET standard • PROFINET high-feature • EtherNet/IP • Modbus RTU • Modbus TCP • PROFIBUS UL/CSA ratings manufacturer's article number • of circuit breaker usable for Standard Faults — at 460/480 V according to UL — 60/480 V at inside-delta circuit according to UL — at 460/480 V at inside-delta circuit according to UL — at 575/600 V at inside-delta circuit according to UL — at 575/600 V at inside-delta circuit according to UL — at 575/600 V at inside-delta circuit according to UL	Yes
EMC emitted interference Communication/ Protocol communication module is supported • PROFINET standard • PROFINET high-feature • EtherNet/IP • Modbus RTU • Modbus TCP • PROFIBUS UL/CSA ratings manufacturer's article number • of circuit breaker usable for Standard Faults — at 460/480 V according to UL — at 460/480 V at inside-delta circuit according to UL — at 460/480 V at inside-delta circuit according to UL — at 575/600 V according to UL — at 575/600 V at inside-delta circuit according to UL — at 575/600 V at inside-delta circuit according to UL — at 575/600 V at inside-delta circuit according to UL — at 575/600 V at inside-delta circuit according to UL — at 575/600 V at inside-delta circuit according to UL — at 575/600 V at inside-delta circuit according to UL • of the fuse — usable for Standard Faults up to 575/600 V	Yes
EMC emitted interference Communication/ Protocol communication module is supported • PROFINET standard • PROFINET high-feature • EtherNet/IP • Modbus RTU • Modbus TCP • PROFIBUS UL/CSA ratings manufacturer's article number • of circuit breaker usable for Standard Faults — at 460/480 V according to UL — 60/480 V according to UL — at 460/480 V at inside-delta circuit according to UL — at 460/480 V at inside-delta circuit according to UL — at 575/600 V according to UL — at 575/600 V at inside-delta circuit according to UL — at 575/600 V at inside-delta circuit according to UL — at 575/600 V at inside-delta circuit according to UL — at 575/600 V at inside-delta circuit according to UL — at 575/600 V at inside-delta circuit according to UL — at 575/600 V at inside-delta circuit according to UL — usable for Standard Faults up to 575/600 V according to UL — usable for High Faults up to 575/600 V according to	Yes
EMC emitted interference Communication/ Protocol communication module is supported • PROFINET standard • PROFINET high-feature • EtherNet/IP • Modbus RTU • Modbus TCP • PROFIBUS UL/CSA ratings manufacturer's article number • of circuit breaker usable for Standard Faults — at 460/480 V according to UL — 60/480 V according to UL — at 460/480 V at inside-delta circuit according to UL — 60/480 V at inside-delta circuit according to UL — at 575/600 V according to UL — at 575/600 V at inside-delta circuit according to UL — at 575/600 V at inside-delta circuit according to UL — at 575/600 V at inside-delta circuit according to UL — at 575/600 V at inside-delta circuit according to UL — usable for Standard Faults up to 575/600 V according to UL — usable for High Faults up to 575/600 V according to UL — usable for Standard Faults at inside-delta circuit up	Yes
EMC emitted interference Communication/ Protocol communication module is supported PROFINET standard PROFINET high-feature EtherNet/IP Modbus RTU Modbus RTU PROFIBUS UL/CSA ratings manufacturer's article number of circuit breaker usable for Standard Faults at 460/480 V according to UL 60/480 V according to UL 60/480 V at inside-delta circuit according to UL 60/480 V at inside-delta circuit according to UL at 575/600 V according to UL at 575/600 V at inside-delta circuit according to UL at 575/600 V at inside-delta circuit according to UL at 575/600 V at inside-delta circuit according to UL at 575/600 V at inside-delta circuit according to UL at 575/600 V at inside-delta circuit according to UL at 575/600 V at inside-delta circuit according to UL of the fuse usable for Standard Faults up to 575/600 V according to UL usable for High Faults at inside-delta circuit up to 575/600 V according to UL usable for High Faults at inside-delta circuit up to 575/600 V according to UL usable for High Faults at inside-delta circuit up to 575/600 V according to UL	Yes
EMC emitted interference Communication/ Protocol communication module is supported PROFINET standard PROFINET high-feature EtherNet/IP Modbus RTU Modbus RTU PROFIBUS UL/CSA ratings manufacturer's article number of circuit breaker usable for Standard Faults — at 460/480 V according to UL — 60/480 V according to UL — 60/480 V at inside-delta circuit according to UL — 60/480 V at inside-delta circuit according to UL — at 575/600 V according to UL — at 575/600 V at inside-delta circuit according to UL — at 575/600 V at inside-delta circuit according to UL — at 575/600 V at inside-delta circuit according to UL — usable for Standard Faults up to 575/600 V according to UL — usable for High Faults up to 575/600 V according to UL — usable for Standard Faults at inside-delta circuit up to 575/600 V according to UL — usable for High Faults at inside-delta circuit up to 575/600 V according to UL — usable for High Faults at inside-delta circuit up to 575/600 V according to UL	Yes
EMC emitted interference Communication/ Protocol communication module is supported PROFINET standard PROFINET high-feature EtherNet/IP Modbus RTU Modbus RTU PROFIBUS UL/CSA ratings manufacturer's article number of circuit breaker usable for Standard Faults at 460/480 V according to UL 60/480 V according to UL 60/480 V at inside-delta circuit according to UL 60/480 V at inside-delta circuit according to UL at 575/600 V according to UL at 575/600 V at inside-delta circuit according to UL at 575/600 V at inside-delta circuit according to UL at 575/600 V at inside-delta circuit according to UL at 575/600 V at inside-delta circuit according to UL at 575/600 V at inside-delta circuit according to UL at 575/600 V at inside-delta circuit according to UL of the fuse usable for Standard Faults up to 575/600 V according to UL usable for High Faults at inside-delta circuit up to 575/600 V according to UL usable for High Faults at inside-delta circuit up to 575/600 V according to UL usable for High Faults at inside-delta circuit up to 575/600 V according to UL	Yes

• at 220/230 V at 50 °C rated value	30 hp
 at 460/480 V at 50 °C rated value 	60 hp
• at 200/208 V at inside-delta circuit at 50 °C rated value	40 hp
• at 220/230 V at inside-delta circuit at 50 °C rated value	50 hp
• at 460/480 V at inside-delta circuit at 50 °C rated value	100 hp
contact rating of auxiliary contacts according to UL	R300-B300
Electrical Safety	
protection class IP on the front according to IEC 60529	IP00; IP20 with cover
touch protection on the front according to IEC 60529	finger-safe, for vertical contact from the front with cover
ATEX	
Safety Integrity Level (SIL) according to IEC 61508 relating to ATEX	SIL1
PFHD with high demand rate according to IEC 61508 relating to ATEX	5E-7 1/h
PFDavg with low demand rate according to IEC 61508 relating to ATEX	0.008
hardware fault tolerance according to IEC 61508 relating to ATEX	0
T1 value for proof test interval or service life according to IEC 61508 relating to ATEX	3 a
certificate of suitability	
• ATEX	Yes
• IECEx	Yes
 according to ATEX directive 2014/34/EU 	BVS 18 ATEX F 003 X
type of protection according to ATEX directive 2014/34/EU	II (2)G [Ex eb Gb] [Ex db Gb] [Ex pxb Gb], II (2)D [Ex tb Db] [Ex pxb Db], I (M2) [Ex db Mb]
A service la Contification	

Approvals Certificates

General Product Approval





Confirmation







General Product Approval

EMV

For use in hazardous locations

Test Certificates





<u>KC</u>





Type Test Certificates/Test Report

Marine / Shipping









Confirmation

other



Environment

Environment



Environmental Confirmations

Further information

Information on the packaging

https://support.industry.siemens.com/cs/ww/en/view/109813875

Information- and Downloadcenter (Catalogs, Brochures,...)

https://www.siemens.com/ic10

Industry Mall (Online ordering system)

https://mall.industry.siemens.com/mall/en/en/Catalog/product?mlfb=3RW5527-3HA14

Cax online generator

http://support.automation.siemens.com/WW/CAXorder/default.aspx?lang=en&mlfb=3RW5527-3HA14

Service&Support (Manuals, Certificates, Characteristics, FAQs,...) https://support.industry.siemens.com/cs/ww/en/ps/3RW5527-3HA14

Image database (product images, 2D dimension drawings, 3D models, device circuit diagrams, EPLAN macros, ...) http://www.automation.siemens.com/bilddb/cax de.aspx?mlfb=3RW5527-3HA14&lang=en

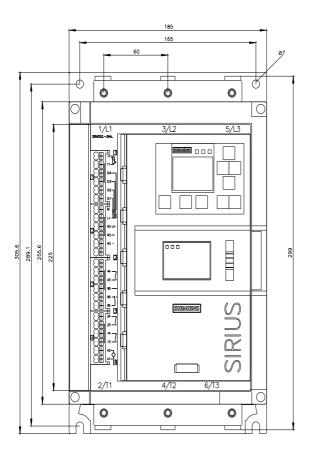
Characteristic: Tripping characteristics, I2t, Let-through current https://support.industry.siemens.com/cs/ww/en/ps/3RW5527-3HA14/char

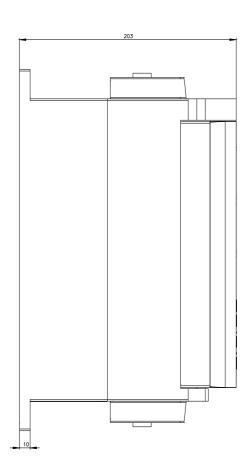
Characteristic: Installation altitude

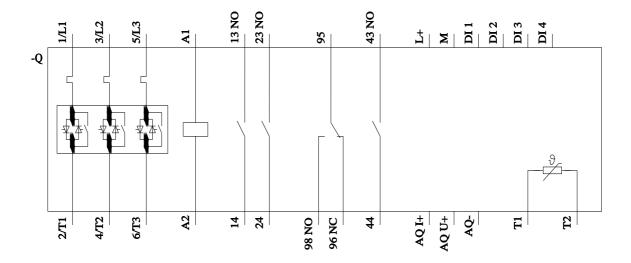
 $\underline{\text{http://www.automation.siemens.com/bilddb/index.aspx?view=Search\&mlfb=3RW5527-3HA14\&objecttype=14\&gridview=view1}$

Simulation Tool for Soft Starters (STS)

https://support.industry.siemens.com/cs/ww/en/view/101494917







last modified: 4/19/2024 🖸