SIEMENS

Data sheet 3RW5236-2AC14

SIRIUS



SIRIUS soft starter 200-480 V 171 A, 110-250 V AC spring-type terminals Analog output



product category	Hybrid switching devices
product designation	Soft starter
product type designation	3RW52
manufacturer's article number	
 of standard HMI module usable 	3RW5980-0HS00
 of high feature HMI module usable 	3RW5980-0HF00
 of communication module PROFINET standard usable 	3RW5980-0CS00
 of communication module PROFIBUS usable 	3RW5980-0CP00
 of communication module Modbus TCP usable 	3RW5980-0CT00
 of communication module Modbus RTU usable 	3RW5980-0CR00
 of communication module Ethernet/IP 	3RW5980-0CE00
 of circuit breaker usable at 400 V 	3VA2325-7MN32-0AA0; Type of coordination 1, Iq = 30 kA, CLASS 10
 of circuit breaker usable at 500 V 	3VA2325-7MN32-0AA0; Type of coordination 1, Iq = 10 kA, CLASS 10
• of circuit breaker usable at 400 V at inside-delta circuit	3VA2440-7MN32-0AA0; Type of coordination 1, Iq = 30 kA, CLASS 10
• of circuit breaker usable at 500 V at inside-delta circuit	3VA2440-7MN32-0AA0; Type of coordination 1, Iq = 10 kA, CLASS 10
 of the gG fuse usable up to 690 V 	3NA3365-6; Type of coordination 1, Iq = 65 kA
• of the gG fuse usable at inside-delta circuit up to 500 V	3NA3365-6; Type of coordination 1, Iq = 65 kA
 of full range R fuse link for semiconductor protection usable up to 690 V 	3NE1230-0; Type of coordination 2, Iq = 65 kA
 of back-up R fuse link for semiconductor protection usable up to 690 V 	3NE3335; Type of coordination 2, Iq = 65 kA
Seneral technical data	
starting voltage [%]	30 100 %
stopping voltage [%]	50 %; non-adjustable
start-up ramp time of soft starter	0 20 s
current limiting value [%] adjustable	130 700 %
certificate of suitability	
CE marking	Yes
UL approval	Yes
CSA approval	Yes
product component	
HMI-High Feature	No
• is supported HMI-Standard	Yes
• is supported HMI-High Feature	Yes
product feature integrated bypass contact system	Yes
number of controlled phases	3
buffering time in the event of power failure	

for main current circuit	100 ms
for control circuit	100 ms
insulation voltage rated value	600 V
degree of pollution	3, acc. to IEC 60947-4-2
impulse voltage rated value	6 kV
blocking voltage of the thyristor maximum	1 400 V
service factor	1
surge voltage resistance rated value	6 kV
maximum permissible voltage for protective separation	
between main and auxiliary circuit	600 V
shock resistance	15 g / 11 ms, from 12 g / 11 ms with potential contact lifting
utilization category according to IEC 60947-4-2	AC 53a
reference code according to IEC 81346-2	Q
Substance Prohibitance (Date)	02/15/2018
SVHC substance name	Lead - 7439-92-1 Lead monoxide (lead oxide) - 1317-36-8 2-methyl-1-(4-methylthiophenyl)-2-morpholinopropan-1-one - 71868-10-5 2,2',6,6'-tetrabromo-4,4'-isopropylidenediphenol - 79-94-7 1,6,7,8,9,14,15,16,17,17,18,18- Dodecachloropentacyclo[12.2.1.16,9.02,13.05,10]octadeca-7,15-diene ("Dechlorane Plus"™) covering any of its individual anti- and syn-isomers or any combination thereof Dibutylbis(pentane-2,4-dionato-O,O')tin - 22673-19-4 Dodecamethylcyclohexasiloxane (D6) - 540-97-6 N,N-dimethylacetamide - 127-19-5
product function	
• ramp-up (soft starting)	Yes
• ramp-down (soft stop)	Yes
Soft Torque	Yes
 adjustable current limitation 	Yes
pump ramp down	Yes
intrinsic device protection	Yes
 motor overload protection 	Yes; Electronic motor overload protection
 evaluation of thermistor motor protection 	No
inside-delta circuit	Yes
• auto-RESET	Yes
• manual RESET	Yes
• remote reset	Yes; By turning off the control supply voltage
• communication function	Yes
operating measured value display	Yes; Only in conjunction with special accessories
error logbook	Yes; Only in conjunction with special accessories
via software parameterizable via software configurable	No Yea
via software configurable PROFleneray	Yes
PROFlenergyfirmware update	Yes; in connection with the PROFINET Standard communication module Yes
Irmware update removable terminal for control circuit	Yes
torque control	No
analog output	Yes; 4 20 mA (default) / 0 10 V (parameterizable with High Feature HMI)
Power Electronics	(too, 1 20 fire (doladity / 0 10 v (parameterizable with ringir)
operational current	
at 40 °C rated value	171 A
at 50 °C rated value	153 A
• at 60 °C rated value	141 A
operational current at inside-delta circuit	
at 40 °C rated value	296 A
at 50 °C rated value	265 A
at 60 °C rated value	244 A
operating voltage	
• rated value	200 480 V
at inside-delta circuit rated value	200 480 V
relative negative tolerance of the operating voltage	-15 %
relative positive tolerance of the operating voltage	10 %
relative negative tolerance of the operating voltage at inside-delta circuit	-15 %

relative positive tolerance of the operating voltage at nside-delta circuit	10 %
operating power for 3-phase motors	
at 230 V at 40 °C rated value	45 kW
 at 230 V at inside-delta circuit at 40 °C rated value 	90 kW
at 400 V at 40 °C rated value	90 kW
at 400 V at inside-delta circuit at 40 °C rated value	160 kW
Operating frequency 1 rated value	50 Hz
Operating frequency 2 rated value	60 Hz
relative negative tolerance of the operating frequency	-10 %
relative positive tolerance of the operating frequency	10 %
adjustable motor current	
at rotary coding switch on switch position 1	81 A
at rotary coding switch on switch position 2	87 A
 at rotary coding switch on switch position 3 	93 A
at rotary coding switch on switch position 4	99 A
at rotary coding switch on switch position 5	105 A
at rotary coding switch on switch position 6	111 A
at rotary coding switch on switch position 7	117 A
at rotary coding switch on switch position 8	123 A
at rotary coding switch on switch position 9	129 A
at rotary coding switch on switch position 10	135 A
at rotary coding switch on switch position 11	141 A
at rotary coding switch on switch position 12	147 A
at rotary coding switch on switch position 13	153 A
at rotary coding switch on switch position 14	159 A
at rotary coding switch on switch position 15	165 A
at rotary coding switch on switch position 16	171 A
• minimum	81 A
adjustable motor current	
for inside-delta circuit at rotary coding switch on switch position 1	140 A
 for inside-delta circuit at rotary coding switch on switch position 2 	151 A
 for inside-delta circuit at rotary coding switch on switch position 3 	161 A
 for inside-delta circuit at rotary coding switch on switch position 4 	171 A
 for inside-delta circuit at rotary coding switch on switch position 5 	182 A
 for inside-delta circuit at rotary coding switch on switch position 6 	192 A
 for inside-delta circuit at rotary coding switch on switch position 7 	203 A
for inside-delta circuit at rotary coding switch on switch position 8	213 A
for inside-delta circuit at rotary coding switch on switch position 9 for inside delta circuit at rotary coding switch on swit	223 A
 for inside-delta circuit at rotary coding switch on switch position 10 for inside-delta circuit at rotary coding switch on switch 	234 A 244 A
 for inside-delta circuit at rotary coding switch on switch position 11 for inside-delta circuit at rotary coding switch on switch 	255 A
position 12 • for inside-delta circuit at rotary coding switch on switch	265 A
position 13 • for inside-delta circuit at rotary coding switch on switch	275 A
position 14 • for inside-delta circuit at rotary coding switch on switch	286 A
position 15for inside-delta circuit at rotary coding switch on switch	296 A
position 16	
at inside-delta circuit minimum	140 A
minimum load [%]	15 %; Relative to smallest settable le
power loss [W] for rated value of the current at AC	

 at 50 °C after startup 	58 W
 at 60 °C after startup 	54 W
power loss [W] at AC at current limitation 350 %	
at 40 °C during startup	2 405 W
at 50 °C during startup	2 037 W
at 60 °C during startup	1 826 W
Control circuit/ Control	1 020 11
	40
type of voltage of the control supply voltage	AC
control supply voltage at AC	
● at 50 Hz	110 250 V
• at 60 Hz	110 250 V
relative negative tolerance of the control supply voltage at AC at 50 Hz	-15 %
relative positive tolerance of the control supply voltage at AC at 50 Hz	10 %
relative negative tolerance of the control supply voltage at AC at 60 Hz	-15 %
relative positive tolerance of the control supply voltage at AC at 60 Hz	10 %
control supply voltage frequency	50 60 Hz
relative negative tolerance of the control supply voltage	-10 %
frequency	
relative positive tolerance of the control supply voltage frequency	10 %
control supply current in standby mode rated value	30 mA
holding current in bypass operation rated value	75 mA
inrush current by closing the bypass contacts maximum	2.5 A
inrush current peak at application of control supply voltage maximum	12.2 A
duration of inrush current peak at application of control supply voltage	2.2 ms
design of the overvoltage protection	Varistor
design of short sireuit protection for a	4 A aC fuse (love-1 kA) 6 A guick acting fuse (love-1 kA) C1 ministure circuit
design of short-circuit protection for control circuit	4 A gG fuse (Icu=1 kA), 6 A quick-acting fuse (Icu=1 kA), C1 miniature circuit breaker (Icu= 600 A), C6 miniature circuit breaker (Icu= 300 A); Is not part of scope of supply
Inputs/ Outputs	breaker (Icu= 600 A), C6 miniature circuit breaker (Icu= 300 A); Is not part of
Inputs/ Outputs	breaker (Icu= 600 A), C6 miniature circuit breaker (Icu= 300 A); Is not part of scope of supply
Inputs/ Outputs number of digital inputs	breaker (Icu= 600 A), C6 miniature circuit breaker (Icu= 300 A); Is not part of scope of supply
Inputs/ Outputs number of digital inputs number of digital outputs	breaker (Icu= 600 A), C6 miniature circuit breaker (Icu= 300 A); Is not part of scope of supply
Inputs/ Outputs number of digital inputs number of digital outputs • not parameterizable	breaker (Icu= 600 A), C6 miniature circuit breaker (Icu= 300 A); Is not part of scope of supply 1 3 2
Inputs/ Outputs number of digital inputs number of digital outputs • not parameterizable digital output version	breaker (Icu= 600 A), C6 miniature circuit breaker (Icu= 300 A); Is not part of scope of supply 1 3 2 2 normally-open contacts (NO) / 1 changeover contact (CO)
Inputs/ Outputs number of digital inputs number of digital outputs • not parameterizable digital output version number of analog outputs	breaker (Icu= 600 A), C6 miniature circuit breaker (Icu= 300 A); Is not part of scope of supply 1 3 2
Inputs/ Outputs number of digital inputs number of digital outputs • not parameterizable digital output version number of analog outputs switching capacity current of the relay outputs	breaker (Icu= 600 A), C6 miniature circuit breaker (Icu= 300 A); Is not part of scope of supply 1 3 2 2 normally-open contacts (NO) / 1 changeover contact (CO)
Inputs/ Outputs number of digital inputs number of digital outputs • not parameterizable digital output version number of analog outputs switching capacity current of the relay outputs • at AC-15 at 250 V rated value	breaker (Icu= 600 A), C6 miniature circuit breaker (Icu= 300 A); Is not part of scope of supply 1 3 2 2 normally-open contacts (NO) / 1 changeover contact (CO) 1
Inputs/ Outputs number of digital inputs number of digital outputs • not parameterizable digital output version number of analog outputs switching capacity current of the relay outputs • at AC-15 at 250 V rated value • at DC-13 at 24 V rated value	breaker (Icu= 600 A), C6 miniature circuit breaker (Icu= 300 A); Is not part of scope of supply 1 3 2 2 normally-open contacts (NO) / 1 changeover contact (CO)
Inputs/ Outputs number of digital inputs number of digital outputs • not parameterizable digital output version number of analog outputs switching capacity current of the relay outputs • at AC-15 at 250 V rated value • at DC-13 at 24 V rated value Installation/ mounting/ dimensions	breaker (Icu= 600 A), C6 miniature circuit breaker (Icu= 300 A); Is not part of scope of supply 1 3 2 2 normally-open contacts (NO) / 1 changeover contact (CO) 1 3 A 1 A
Inputs/ Outputs number of digital inputs number of digital outputs • not parameterizable digital output version number of analog outputs switching capacity current of the relay outputs • at AC-15 at 250 V rated value • at DC-13 at 24 V rated value	breaker (Icu= 600 A), C6 miniature circuit breaker (Icu= 300 A); Is not part of scope of supply 1 3 2 2 normally-open contacts (NO) / 1 changeover contact (CO) 1
Inputs/ Outputs number of digital inputs number of digital outputs • not parameterizable digital output version number of analog outputs switching capacity current of the relay outputs • at AC-15 at 250 V rated value • at DC-13 at 24 V rated value Installation/ mounting/ dimensions	breaker (Icu= 600 A), C6 miniature circuit breaker (Icu= 300 A); Is not part of scope of supply 1 3 2 2 normally-open contacts (NO) / 1 changeover contact (CO) 1 3 A 1 A with vertical mounting surface +/-90° rotatable, with vertical mounting surface
Inputs/ Outputs number of digital inputs number of digital outputs • not parameterizable digital output version number of analog outputs switching capacity current of the relay outputs • at AC-15 at 250 V rated value • at DC-13 at 24 V rated value Installation/ mounting/ dimensions mounting position	breaker (Icu= 600 A), C6 miniature circuit breaker (Icu= 300 A); Is not part of scope of supply 1 3 2 2 normally-open contacts (NO) / 1 changeover contact (CO) 1 3 A 1 A with vertical mounting surface +/-90° rotatable, with vertical mounting surface +/- 22.5° tiltable to the front and back
Inputs/ Outputs number of digital inputs number of digital outputs • not parameterizable digital output version number of analog outputs switching capacity current of the relay outputs • at AC-15 at 250 V rated value • at DC-13 at 24 V rated value Installation/ mounting/ dimensions mounting position	breaker (Icu= 600 A), C6 miniature circuit breaker (Icu= 300 A); Is not part of scope of supply 1 3 2 2 normally-open contacts (NO) / 1 changeover contact (CO) 1 3 A 1 A with vertical mounting surface +/-90° rotatable, with vertical mounting surface +/- 22.5° tiltable to the front and back screw fixing
Inputs/ Outputs number of digital inputs number of digital outputs • not parameterizable digital output version number of analog outputs switching capacity current of the relay outputs • at AC-15 at 250 V rated value • at DC-13 at 24 V rated value Installation/ mounting/ dimensions mounting position fastening method height	breaker (Icu= 600 A), C6 miniature circuit breaker (Icu= 300 A); Is not part of scope of supply 1 3 2 2 normally-open contacts (NO) / 1 changeover contact (CO) 1 3 A 1 A with vertical mounting surface +/-90° rotatable, with vertical mounting surface +/- 22.5° tiltable to the front and back screw fixing 306 mm
Inputs/ Outputs number of digital inputs number of digital outputs • not parameterizable digital output version number of analog outputs switching capacity current of the relay outputs • at AC-15 at 250 V rated value • at DC-13 at 24 V rated value Installation/ mounting/ dimensions mounting position fastening method height width	breaker (Icu= 600 A), C6 miniature circuit breaker (Icu= 300 A); Is not part of scope of supply 1 3 2 2 normally-open contacts (NO) / 1 changeover contact (CO) 1 3 A 1 A with vertical mounting surface +/-90° rotatable, with vertical mounting surface +/- 22.5° tiltable to the front and back screw fixing 306 mm 185 mm
Inputs/ Outputs number of digital inputs number of digital outputs • not parameterizable digital output version number of analog outputs switching capacity current of the relay outputs • at AC-15 at 250 V rated value • at DC-13 at 24 V rated value Installation/ mounting/ dimensions mounting position fastening method height width depth	breaker (Icu= 600 A), C6 miniature circuit breaker (Icu= 300 A); Is not part of scope of supply 1 3 2 2 normally-open contacts (NO) / 1 changeover contact (CO) 1 3 A 1 A with vertical mounting surface +/-90° rotatable, with vertical mounting surface +/- 22.5° tiltable to the front and back screw fixing 306 mm 185 mm
Inputs/ Outputs number of digital inputs number of digital outputs • not parameterizable digital output version number of analog outputs switching capacity current of the relay outputs • at AC-15 at 250 V rated value • at DC-13 at 24 V rated value Installation/ mounting/ dimensions mounting position fastening method height width depth required spacing with side-by-side mounting	breaker (Icu= 600 A), C6 miniature circuit breaker (Icu= 300 A); Is not part of scope of supply 1 3 2 2 normally-open contacts (NO) / 1 changeover contact (CO) 1 3 A 1 A with vertical mounting surface +/-90° rotatable, with vertical mounting surface +/- 22.5° tiltable to the front and back screw fixing 306 mm 185 mm 203 mm
Inputs/ Outputs number of digital inputs number of digital outputs • not parameterizable digital output version number of analog outputs switching capacity current of the relay outputs • at AC-15 at 250 V rated value • at DC-13 at 24 V rated value Installation/ mounting/ dimensions mounting position fastening method height width depth required spacing with side-by-side mounting • forwards	breaker (Icu= 600 A), C6 miniature circuit breaker (Icu= 300 A); Is not part of scope of supply 1 3 2 2 normally-open contacts (NO) / 1 changeover contact (CO) 1 3 A 1 A with vertical mounting surface +/-90° rotatable, with vertical mounting surface +/- 22.5° tiltable to the front and back screw fixing 306 mm 185 mm 203 mm
Inputs/ Outputs number of digital inputs number of digital outputs • not parameterizable digital output version number of analog outputs switching capacity current of the relay outputs • at AC-15 at 250 V rated value • at DC-13 at 24 V rated value Installation/ mounting/ dimensions mounting position fastening method height width depth required spacing with side-by-side mounting • forwards • backwards	breaker (Icu= 600 A), C6 miniature circuit breaker (Icu= 300 A); Is not part of scope of supply 1 3 2 2 normally-open contacts (NO) / 1 changeover contact (CO) 1 3 A 1 A with vertical mounting surface +/-90° rotatable, with vertical mounting surface +/- 22.5° tiltable to the front and back screw fixing 306 mm 185 mm 203 mm 10 mm 0 mm
Inputs/ Outputs number of digital inputs number of digital outputs • not parameterizable digital output version number of analog outputs switching capacity current of the relay outputs • at AC-15 at 250 V rated value • at DC-13 at 24 V rated value Installation/ mounting/ dimensions mounting position fastening method height width depth required spacing with side-by-side mounting • forwards • backwards • upwards	breaker (Icu= 600 A), C6 miniature circuit breaker (Icu= 300 A); Is not part of scope of supply 1 3 2 2 normally-open contacts (NO) / 1 changeover contact (CO) 1 3 A 1 A with vertical mounting surface +/-90° rotatable, with vertical mounting surface +/- 22.5° tiltable to the front and back screw fixing 306 mm 185 mm 203 mm 10 mm 0 mm 100 mm
Inputs/ Outputs number of digital inputs number of digital outputs • not parameterizable digital output version number of analog outputs switching capacity current of the relay outputs • at AC-15 at 250 V rated value • at DC-13 at 24 V rated value Installation/ mounting/ dimensions mounting position fastening method height width depth required spacing with side-by-side mounting • forwards • backwards • upwards • downwards • at the side	breaker (Icu= 600 A), C6 miniature circuit breaker (Icu= 300 A); Is not part of scope of supply 1 3 2 2 normally-open contacts (NO) / 1 changeover contact (CO) 1 3 A 1 A with vertical mounting surface +/-90° rotatable, with vertical mounting surface +/- 22.5° tiltable to the front and back screw fixing 306 mm 185 mm 203 mm 10 mm 0 mm 100 mm 75 mm 5 mm
Inputs/ Outputs number of digital inputs number of digital outputs • not parameterizable digital output version number of analog outputs switching capacity current of the relay outputs • at AC-15 at 250 V rated value • at DC-13 at 24 V rated value Installation/ mounting/ dimensions mounting position fastening method height width depth required spacing with side-by-side mounting • forwards • backwards • upwards • downwards • at the side weight without packaging	breaker (Icu= 600 A), C6 miniature circuit breaker (Icu= 300 A); Is not part of scope of supply 1 3 2 2 normally-open contacts (NO) / 1 changeover contact (CO) 1 3 A 1 A with vertical mounting surface +/-90° rotatable, with vertical mounting surface +/- 22.5° tiltable to the front and back screw fixing 306 mm 185 mm 203 mm 10 mm 0 mm 100 mm 75 mm
Inputs/ Outputs number of digital inputs number of digital outputs • not parameterizable digital output version number of analog outputs switching capacity current of the relay outputs • at AC-15 at 250 V rated value • at DC-13 at 24 V rated value Installation/ mounting/ dimensions mounting position fastening method height width depth required spacing with side-by-side mounting • forwards • backwards • upwards • downwards • at the side weight without packaging Connections/ Terminals	breaker (Icu= 600 A), C6 miniature circuit breaker (Icu= 300 A); Is not part of scope of supply 1 3 2 2 normally-open contacts (NO) / 1 changeover contact (CO) 1 3 A 1 A with vertical mounting surface +/-90° rotatable, with vertical mounting surface +/- 22.5° tiltable to the front and back screw fixing 306 mm 185 mm 203 mm 10 mm 0 mm 100 mm 75 mm 5 mm
Inputs/ Outputs number of digital inputs number of digital outputs • not parameterizable digital output version number of analog outputs switching capacity current of the relay outputs • at AC-15 at 250 V rated value • at DC-13 at 24 V rated value Installation/ mounting/ dimensions mounting position fastening method height width depth required spacing with side-by-side mounting • forwards • backwards • upwards • downwards • at the side weight without packaging Connections/ Terminals type of electrical connection	breaker (Icu= 600 A), C6 miniature circuit breaker (Icu= 300 A); Is not part of scope of supply 1 3 2 2 normally-open contacts (NO) / 1 changeover contact (CO) 1 3 A 1 A with vertical mounting surface +/-90° rotatable, with vertical mounting surface +/- 22.5° tiltable to the front and back screw fixing 306 mm 185 mm 203 mm 10 mm 0 mm 100 mm 75 mm 5 mm 7.15 kg
Inputs/ Outputs number of digital inputs number of digital outputs • not parameterizable digital output version number of analog outputs switching capacity current of the relay outputs • at AC-15 at 250 V rated value • at DC-13 at 24 V rated value Installation/ mounting/ dimensions mounting position fastening method height width depth required spacing with side-by-side mounting • forwards • backwards • upwards • downwards • at the side weight without packaging Connections/ Terminals type of electrical connection • for main current circuit	breaker (Icu= 600 A), C6 miniature circuit breaker (Icu= 300 A); Is not part of scope of supply 1 3 2 2 normally-open contacts (NO) / 1 changeover contact (CO) 1 3 A 1 A with vertical mounting surface +/-90° rotatable, with vertical mounting surface +/- 22.5° tiltable to the front and back screw fixing 306 mm 185 mm 203 mm 10 mm 0 mm 100 mm 75 mm 5 mm 7.15 kg
Inputs/ Outputs number of digital inputs number of digital outputs • not parameterizable digital output version number of analog outputs switching capacity current of the relay outputs • at AC-15 at 250 V rated value • at DC-13 at 24 V rated value Installation/ mounting/ dimensions mounting position fastening method height width depth required spacing with side-by-side mounting • forwards • backwards • upwards • downwards • at the side weight without packaging Connections/ Terminals type of electrical connection • for main current circuit • for control circuit	breaker (Icu= 600 A), C6 miniature circuit breaker (Icu= 300 A); Is not part of scope of supply 1 3 2 2 normally-open contacts (NO) / 1 changeover contact (CO) 1 3 A 1 A with vertical mounting surface +/-90° rotatable, with vertical mounting surface +/- 22.5° tiltable to the front and back screw fixing 306 mm 185 mm 203 mm 10 mm 0 mm 100 mm 75 mm 5 mm 7.15 kg
Inputs/ Outputs number of digital inputs number of digital outputs • not parameterizable digital output version number of analog outputs switching capacity current of the relay outputs • at AC-15 at 250 V rated value • at DC-13 at 24 V rated value Installation/ mounting/ dimensions mounting position fastening method height width depth required spacing with side-by-side mounting • forwards • backwards • upwards • downwards • at the side weight without packaging Connections/ Terminals type of electrical connection • for main current circuit	breaker (Icu= 600 A), Č6 miniature circuit breaker (Icu= 300 A); Is not part of scope of supply 1 3 2 2 normally-open contacts (NO) / 1 changeover contact (CO) 1 3 A 1 A with vertical mounting surface +/-90° rotatable, with vertical mounting surface +/- 22.5° tiltable to the front and back screw fixing 306 mm 185 mm 203 mm 10 mm 0 mm 100 mm 75 mm 5 mm 7.15 kg

 for DIN cable lug for main contacts stranded 	2x (16 95 mm²)
for DIN cable lug for main contacts finely stranded	2x (25 120 mm²)
type of connectable conductor cross-sections	
 for control circuit solid 	2x (0.25 1.5 mm²)
 for control circuit finely stranded with core end processing 	2x (0.25 1.5 mm²)
 for AWG cables for control circuit solid 	2x (24 16)
 for AWG cables for control circuit finely stranded with 	2x (24 16)
core end processing	
wire length	
 between soft starter and motor maximum 	800 m
at the digital inputs at AC maximum	100 m
tightening torque	
 for main contacts with screw-type terminals 	10 14 N·m
 for auxiliary and control contacts with screw-type terminals 	0.8 1.2 N·m
tightening torque [lbf·in]	
• for main contacts with screw-type terminals	89 124 lbf-in
for auxiliary and control contacts with screw-type	7 10.3 lbf-in
terminals	
Ambient conditions	
installation altitude at height above sea level maximum	5 000 m; Derating as of 1000 m, see catalog
ambient temperature	
during operation	-25 +60 °C; Please observe derating at temperatures of 40 °C or above
during storage and transport	-40 +80 °C
environmental category	
 during operation according to IEC 60721 	3K6 (no ice formation, only occasional condensation), 3C3 (no salt mist), 3S2
during storage according to IEC 60721	(sand must not get into the devices), 3M6 1K6 (only occasional condensation), 1C2 (no salt mist), 1S2 (sand must not get
	inside the devices), 1M4
during transport according to IEC 60721	2K2, 2C1, 2S1, 2M2 (max. fall height 0.3 m)
Environmental footprint	
Siemens Eco Profile (SEP)	Siemens EcoTech
EMC emitted interference	acc. to IEC 60947-4-2: Class A
Communication/ Protocol	
communication module is supported	
 PROFINET standard 	Yes
EtherNet/IP	
Ellellelle	Yes
Modbus RTU	Yes Yes
Modbus RTU	Yes
Modbus RTUModbus TCP	Yes Yes
Modbus RTUModbus TCPPROFIBUS	Yes Yes
Modbus RTU Modbus TCP PROFIBUS UL/CSA ratings	Yes Yes
Modbus RTU Modbus TCP PROFIBUS UL/CSA ratings manufacturer's article number	Yes Yes
Modbus RTU Modbus TCP PROFIBUS UL/CSA ratings manufacturer's article number of circuit breaker usable for Standard Faults — at 460/480 V according to UL	Yes Yes Yes
Modbus RTU Modbus TCP PROFIBUS UL/CSA ratings manufacturer's article number of circuit breaker usable for Standard Faults — at 460/480 V according to UL — 60/480 V according to UL	Yes Yes Yes Siemens type: 3VA52, max. 250 A; Iq = 10 kA Siemens type: 3VA52, max. 250 A; Iq max = 65 kA
Modbus RTU Modbus TCP PROFIBUS UL/CSA ratings manufacturer's article number of circuit breaker usable for Standard Faults — at 460/480 V according to UL — 60/480 V according to UL — at 460/480 V at inside-delta circuit according to UL	Yes Yes Yes Yes Siemens type: 3VA52, max. 250 A; Iq = 10 kA Siemens type: 3VA52, max. 250 A; Iq max = 65 kA Siemens type: 3VA52, max. 250 A; Iq = 10 kA
Modbus RTU Modbus TCP PROFIBUS UL/CSA ratings manufacturer's article number of circuit breaker usable for Standard Faults at 460/480 V according to UL 60/480 V according to UL at 460/480 V at inside-delta circuit according to UL 60/480 V at inside-delta circuit according to UL	Yes Yes Yes Yes Siemens type: 3VA52, max. 250 A; Iq = 10 kA Siemens type: 3VA52, max. 250 A; Iq max = 65 kA Siemens type: 3VA52, max. 250 A; Iq = 10 kA Siemens type: 3VA52, max. 250 A; Iq max = 65 kA
Modbus RTU Modbus TCP PROFIBUS UL/CSA ratings manufacturer's article number of circuit breaker usable for Standard Faults at 460/480 V according to UL 60/480 V according to UL at 460/480 V at inside-delta circuit according to UL 60/480 V at inside-delta circuit according to UL at 575/600 V according to UL	Yes Yes Yes Yes Siemens type: 3VA52, max. 250 A; lq = 10 kA Siemens type: 3VA52, max. 250 A; lq max = 65 kA Siemens type: 3VA52, max. 250 A; lq max = 65 kA Siemens type: 3VA52, max. 250 A; lq max = 65 kA Siemens type: 3VA52, max. 250 A; lq max = 65 kA Siemens type: 3VA52, max. 250 A; lq = 10 kA
Modbus RTU Modbus TCP PROFIBUS UL/CSA ratings manufacturer's article number of circuit breaker usable for Standard Faults at 460/480 V according to UL 60/480 V according to UL at 460/480 V at inside-delta circuit according to UL 60/480 V at inside-delta circuit according to UL at 575/600 V according to UL at 575/600 V at inside-delta circuit according to UL	Yes Yes Yes Yes Siemens type: 3VA52, max. 250 A; Iq = 10 kA Siemens type: 3VA52, max. 250 A; Iq max = 65 kA Siemens type: 3VA52, max. 250 A; Iq = 10 kA Siemens type: 3VA52, max. 250 A; Iq max = 65 kA
Modbus RTU Modbus TCP PROFIBUS UL/CSA ratings manufacturer's article number of circuit breaker usable for Standard Faults — at 460/480 V according to UL — 60/480 V according to UL — at 460/480 V at inside-delta circuit according to UL — 60/480 V at inside-delta circuit according to UL — at 575/600 V according to UL — at 575/600 V at inside-delta circuit according to UL — at 575/600 V at inside-delta circuit according to UL — at 575/600 V at inside-delta circuit according to UL of the fuse — usable for Standard Faults up to 575/600 V	Yes Yes Yes Yes Siemens type: 3VA52, max. 250 A; lq = 10 kA Siemens type: 3VA52, max. 250 A; lq max = 65 kA Siemens type: 3VA52, max. 250 A; lq = 10 kA Siemens type: 3VA52, max. 250 A; lq max = 65 kA Siemens type: 3VA52, max. 250 A; lq max = 65 kA Siemens type: 3VA52, max. 250 A; lq = 10 kA
Modbus RTU Modbus TCP PROFIBUS UL/CSA ratings manufacturer's article number of circuit breaker usable for Standard Faults at 460/480 V according to UL 60/480 V according to UL at 460/480 V at inside-delta circuit according to UL 60/480 V at inside-delta circuit according to UL at 575/600 V according to UL at 575/600 V at inside-delta circuit according to UL at 575/600 V at inside-delta circuit according to UL at 575/600 V at inside-delta circuit according to UL of the fuse usable for Standard Faults up to 575/600 V according to UL usable for High Faults up to 575/600 V according to	Yes Yes Yes Siemens type: 3VA52, max. 250 A; Iq = 10 kA Siemens type: 3VA52, max. 250 A; Iq max = 65 kA Siemens type: 3VA52, max. 250 A; Iq = 10 kA Siemens type: 3VA52, max. 250 A; Iq max = 65 kA Siemens type: 3VA52, max. 250 A; Iq max = 65 kA Siemens type: 3VA52, max. 250 A; Iq = 10 kA Siemens type: 3VA52, max. 250 A; Iq = 10 kA
Modbus RTU Modbus TCP PROFIBUS UL/CSA ratings manufacturer's article number of circuit breaker usable for Standard Faults at 460/480 V according to UL 60/480 V according to UL at 460/480 V at inside-delta circuit according to UL 60/480 V at inside-delta circuit according to UL at 575/600 V according to UL at 575/600 V according to UL at 575/600 V at inside-delta circuit according to UL of the fuse usable for Standard Faults up to 575/600 V according to UL usable for High Faults up to 575/600 V according to UL usable for Standard Faults at inside-delta circuit up	Yes Yes Yes Siemens type: 3VA52, max. 250 A; Iq = 10 kA Siemens type: 3VA52, max. 250 A; Iq max = 65 kA Siemens type: 3VA52, max. 250 A; Iq = 10 kA Siemens type: 3VA52, max. 250 A; Iq max = 65 kA Siemens type: 3VA52, max. 250 A; Iq = 10 kA Siemens type: 3VA52, max. 250 A; Iq = 10 kA Type: Class RK5 / K5, max. 400 A; Iq = 10 kA
Modbus RTU Modbus TCP PROFIBUS UL/CSA ratings manufacturer's article number of circuit breaker usable for Standard Faults — at 460/480 V according to UL — 60/480 V according to UL — at 460/480 V at inside-delta circuit according to UL — 60/480 V at inside-delta circuit according to UL — at 575/600 V according to UL — at 575/600 V at inside-delta circuit according to UL — at 575/600 V at inside-delta circuit according to UL — usable for Standard Faults up to 575/600 V according to UL — usable for High Faults up to 575/600 V according to UL — usable for Standard Faults at inside-delta circuit up to 575/600 V according to UL — usable for High Faults at inside-delta circuit up to 575/600 V according to UL — usable for High Faults at inside-delta circuit up to	Yes Yes Yes Yes Siemens type: 3VA52, max. 250 A; Iq = 10 kA Siemens type: 3VA52, max. 250 A; Iq max = 65 kA Siemens type: 3VA52, max. 250 A; Iq = 10 kA Siemens type: 3VA52, max. 250 A; Iq max = 65 kA Siemens type: 3VA52, max. 250 A; Iq max = 65 kA Siemens type: 3VA52, max. 250 A; Iq = 10 kA Siemens type: 3VA52, max. 250 A; Iq = 10 kA Type: Class RK5 / K5, max. 400 A; Iq = 10 kA Type: Class J / L, max. 350 A; Iq = 100 kA
Modbus RTU Modbus TCP PROFIBUS UL/CSA ratings manufacturer's article number of circuit breaker usable for Standard Faults — at 460/480 V according to UL — 60/480 V according to UL — at 460/480 V at inside-delta circuit according to UL — 60/480 V at inside-delta circuit according to UL — at 575/600 V according to UL — at 575/600 V at inside-delta circuit according to UL — at 575/600 V at inside-delta circuit according to UL of the fuse — usable for Standard Faults up to 575/600 V according to UL — usable for High Faults up to 575/600 V according to UL — usable for Standard Faults at inside-delta circuit up to 575/600 V according to UL — usable for High Faults at inside-delta circuit up to 575/600 V according to UL — usable for High Faults at inside-delta circuit up to 575/600 V according to UL	Yes Yes Yes Yes Siemens type: 3VA52, max. 250 A; Iq = 10 kA Siemens type: 3VA52, max. 250 A; Iq max = 65 kA Siemens type: 3VA52, max. 250 A; Iq = 10 kA Siemens type: 3VA52, max. 250 A; Iq = 10 kA Siemens type: 3VA52, max. 250 A; Iq = 10 kA Siemens type: 3VA52, max. 250 A; Iq = 10 kA Siemens type: 3VA52, max. 250 A; Iq = 10 kA Type: Class RK5 / K5, max. 400 A; Iq = 10 kA Type: Class RK5 / K5, max. 400 A; Iq = 10 kA Type: Class RK5 / K5, max. 400 A; Iq = 10 kA
Modbus RTU Modbus TCP PROFIBUS UL/CSA ratings manufacturer's article number of circuit breaker usable for Standard Faults at 460/480 V according to UL 60/480 V at inside-delta circuit according to UL at 460/480 V at inside-delta circuit according to UL 60/480 V at inside-delta circuit according to UL at 575/600 V according to UL at 575/600 V at inside-delta circuit according to UL of the fuse usable for Standard Faults up to 575/600 V according to UL usable for High Faults up to 575/600 V according to UL usable for Standard Faults at inside-delta circuit up to 575/600 V according to UL usable for High Faults at inside-delta circuit up to 575/600 V according to UL pusable for High Faults at inside-delta circuit up to 575/600 V according to UL	Yes Yes Yes Yes Siemens type: 3VA52, max. 250 A; Iq = 10 kA Siemens type: 3VA52, max. 250 A; Iq max = 65 kA Siemens type: 3VA52, max. 250 A; Iq max = 65 kA Siemens type: 3VA52, max. 250 A; Iq max = 65 kA Siemens type: 3VA52, max. 250 A; Iq = 10 kA Siemens type: 3VA52, max. 250 A; Iq = 10 kA Siemens type: 3VA52, max. 250 A; Iq = 10 kA Type: Class RK5 / K5, max. 400 A; Iq = 10 kA Type: Class RK5 / K5, max. 400 A; Iq = 10 kA Type: Class RK5 / K5, max. 400 A; Iq = 10 kA Type: Class J / L, max. 350 A; Iq = 100 kA
Modbus RTU Modbus TCP PROFIBUS UL/CSA ratings manufacturer's article number of circuit breaker usable for Standard Faults — at 460/480 V according to UL — 60/480 V at inside-delta circuit according to UL — 60/480 V at inside-delta circuit according to UL — at 575/600 V according to UL — at 575/600 V at inside-delta circuit according to UL — at 575/600 V at inside-delta circuit according to UL — at 575/600 V at inside-delta circuit according to UL — usable for Standard Faults up to 575/600 V according to UL — usable for High Faults up to 575/600 V according to UL — usable for High Faults at inside-delta circuit up to 575/600 V according to UL — usable for High Faults at inside-delta circuit up to 575/600 V according to UL operating power [hp] for 3-phase motors at 200/208 V at 50 °C rated value	Yes Yes Yes Yes Siemens type: 3VA52, max. 250 A; Iq = 10 kA Siemens type: 3VA52, max. 250 A; Iq max = 65 kA Siemens type: 3VA52, max. 250 A; Iq max = 65 kA Siemens type: 3VA52, max. 250 A; Iq max = 65 kA Siemens type: 3VA52, max. 250 A; Iq = 10 kA Siemens type: 3VA52, max. 250 A; Iq = 10 kA Siemens type: 3VA52, max. 250 A; Iq = 10 kA Type: Class RK5 / K5, max. 400 A; Iq = 10 kA Type: Class RK5 / K5, max. 400 A; Iq = 10 kA Type: Class RK5 / K5, max. 400 A; Iq = 10 kA Type: Class J / L, max. 350 A; Iq = 100 kA
Modbus TCP PROFIBUS UL/CSA ratings manufacturer's article number of circuit breaker usable for Standard Faults — at 460/480 V according to UL — 60/480 V according to UL — at 460/480 V at inside-delta circuit according to UL — 60/480 V at inside-delta circuit according to UL — at 575/600 V according to UL — at 575/600 V according to UL — at 575/600 V at inside-delta circuit according to UL — at 575/600 V at inside-delta circuit according to UL — usable for Standard Faults up to 575/600 V according to UL — usable for High Faults up to 575/600 V according to UL — usable for Standard Faults at inside-delta circuit up to 575/600 V according to UL — usable for High Faults at inside-delta circuit up to 575/600 V according to UL — usable for High Faults at inside-delta circuit up to 575/600 V according to UL operating power [hp] for 3-phase motors at 200/208 V at 50 °C rated value at 220/230 V at 50 °C rated value	Yes Yes Yes Yes Siemens type: 3VA52, max. 250 A; Iq = 10 kA Siemens type: 3VA52, max. 250 A; Iq max = 65 kA Siemens type: 3VA52, max. 250 A; Iq max = 65 kA Siemens type: 3VA52, max. 250 A; Iq max = 65 kA Siemens type: 3VA52, max. 250 A; Iq = 10 kA Siemens type: 3VA52, max. 250 A; Iq = 10 kA Siemens type: 3VA52, max. 250 A; Iq = 10 kA Type: Class RK5 / K5, max. 400 A; Iq = 10 kA Type: Class J / L, max. 350 A; Iq = 100 kA Type: Class J / L, max. 350 A; Iq = 100 kA Type: Class J / L, max. 350 A; Iq = 100 kA
Modbus TCP PROFIBUS UL/CSA ratings manufacturer's article number of circuit breaker usable for Standard Faults — at 460/480 V according to UL — 60/480 V according to UL — at 460/480 V at inside-delta circuit according to UL — 60/480 V at inside-delta circuit according to UL — at 575/600 V according to UL — at 575/600 V at inside-delta circuit according to UL — at 575/600 V at inside-delta circuit according to UL of the fuse — usable for Standard Faults up to 575/600 V according to UL — usable for High Faults up to 575/600 V according to UL — usable for Standard Faults at inside-delta circuit up to 575/600 V according to UL — usable for High Faults at inside-delta circuit up to 575/600 V according to UL — usable for High Faults at inside-delta circuit up to 575/600 V according to UL operating power [hp] for 3-phase motors at 200/208 V at 50 °C rated value	Yes Yes Yes Yes Siemens type: 3VA52, max. 250 A; Iq = 10 kA Siemens type: 3VA52, max. 250 A; Iq max = 65 kA Siemens type: 3VA52, max. 250 A; Iq max = 65 kA Siemens type: 3VA52, max. 250 A; Iq max = 65 kA Siemens type: 3VA52, max. 250 A; Iq = 10 kA Siemens type: 3VA52, max. 250 A; Iq = 10 kA Siemens type: 3VA52, max. 250 A; Iq = 10 kA Type: Class RK5 / K5, max. 400 A; Iq = 10 kA Type: Class RK5 / K5, max. 400 A; Iq = 10 kA Type: Class RK5 / K5, max. 400 A; Iq = 10 kA Type: Class J / L, max. 350 A; Iq = 100 kA

• at 220/230 V at inside-delta circuit at 50 °C rated value	100 hp
 at 460/480 V at inside-delta circuit at 50 °C rated value 	200 hp
contact rating of auxiliary contacts according to UL	R300-B300
Electrical Safety	
protection class IP on the front according to IEC 60529	IP00; IP20 with cover
touch protection on the front according to IEC 60529	finger-safe, for vertical contact from the front with cover
Approvals Certificates	

General Product Approval









Confirmation



General Product Approval

EMV

Test Certificates

Marine / Shipping





<u>KC</u>

Type Test Certificates/Test Report





Marine / Shipping

other

Environment





Confirmation





Environmental Confirmations

Further information

Information on the packaging

https://support.industry.siemens.com/cs/ww/en/view/109813875

Information- and Downloadcenter (Catalogs, Brochures,...)

https://www.siemens.com/ic10

Industry Mall (Online ordering system)

https://mall.industry.siemens.com/mall/en/en/Catalog/product?mlfb=3RW5236-2AC14

Cax online generator

http://support.automation.siemens.com/WW/CAXorder/default.aspx?lang=en&mlfb=3RW5236-2AC14

Service&Support (Manuals, Certificates, Characteristics, FAQs,...)

https://support.industry.siemens.com/cs/ww/en/ps/3RW5236-2AC14

 $Image\ database\ (product\ images,\ 2D\ dimension\ drawings,\ 3D\ models,\ device\ circuit\ diagrams,\ EPLAN\ macros,\ ...)$

http://www.automation.siemens.com/bilddb/cax_de.aspx?mlfb=3RW5236-2AC14&lang=en

Characteristic: Tripping characteristics, I²t, Let-through current

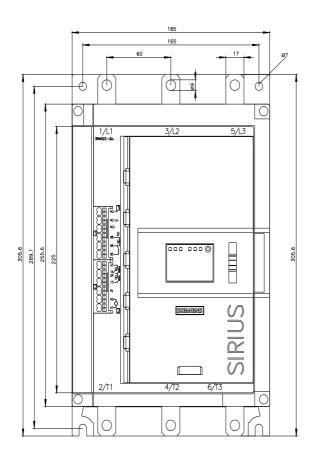
https://support.industry.siemens.com/cs/ww/en/ps/3RW5236-2AC14/char

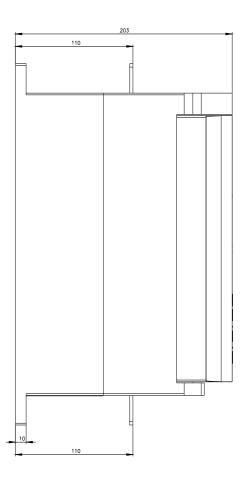
Characteristic: Installation altitude

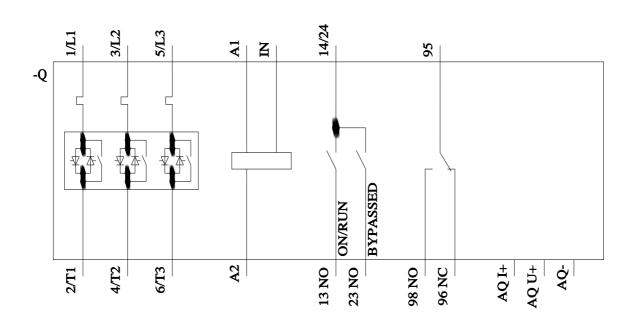
http://www.automation.siemens.com/bilddb/index.aspx?view=Search&mlfb=3RW5236-2AC14&objecttype=14&gridview=view1

Simulation Tool for Soft Starters (STS)

https://support.industry.siemens.com/cs/ww/en/view/101494917







last modified: 4/19/2024 🖸

